







Taxing Wages 2024

Taxing Wages - New Zealand

Tax on labour income

The tax wedge is a measure of the tax on labour income, which includes the tax paid by both the employee and the employer.

TAX WEDGE ON LABOUR INCOME

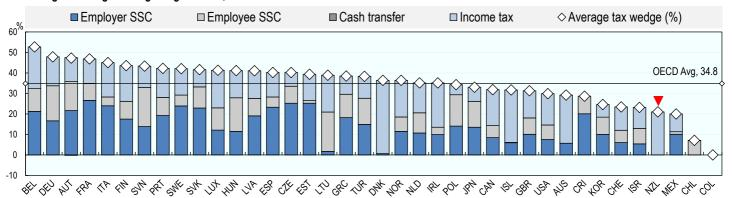
 $\frac{((Personal\ income\ tax +\ employee\ and\ employer\ social\ security\ contributions\ (SSCs)) - Family\ Benefits)}{(Total\ labour\ costs\ (gross\ wages\ +\ employer\ SSCs))}$

Single worker

The tax wedge for the average single worker in New Zealand increased by 1.0 percentage point from 20.1% in 2022 to 21.1% in 2023. The OECD average tax wedge in 2023 was 34.8% (2022, 34.7%). In 2023, New Zealand had the 35th lowest tax wedge among the 38 OECD member countries, compared with 36th in 2022.

In New Zealand, income tax accounts for the entire tax wedge, compared with 38% of the total OECD average tax wedge. In New Zealand, neither employers or employees are required to pay social security contributions.

Average tax wedge: average single worker, no children

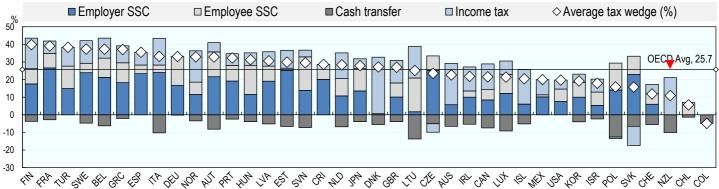


One-earner married couple with two children

The tax wedge for a worker with children may be lower than for a worker on the same income without children, since most OECD countries provide benefits to families with children through cash transfers and preferential tax provisions.

- New Zealand had the 36th lowest tax wedge in the OECD for an average married worker with two children at 10.9% in 2023, which compares with the OECD average of 25.7%. The country occupied the same position in 2022.
- Child related benefits and tax provisions tend to reduce the tax wedge for workers with children compared with the average single worker. In New Zealand in 2023, this reduction (10.1 percentage points) was greater than the OECD average (9.1 percentage points).

Average tax wedge: One-earner married couple at average earnings, 2 children







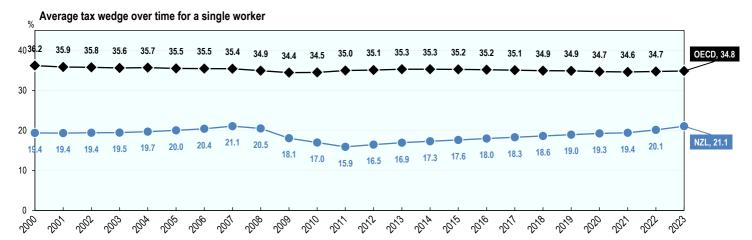




Tax wedge trends between 2000 and 2023

In New Zealand, the tax wedge for the average single worker increased by 1.7 percentage points from 19.4% to 21.1% between 2000 and 2023. During the same period, the average tax wedge across the OECD decreased by 1.4 percentage points from 36.2% to 34.8%.

Between 2009 and 2023, the tax wedge for the average single worker increased by 3.0 percentage points in New Zealand. During this same period, the tax wedge for the average single worker across the OECD increased slowly to 35.3% in 2013 and 2014 before decreasing back to 34.8% in 2023.



Employee tax on labour income

The employee net average tax rate is a measure of the net tax on labour income paid directly by the employee.

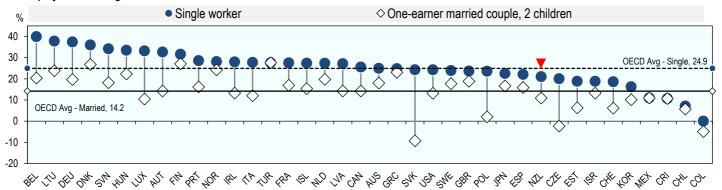
EMPLOYEE NET AVERAGE TAX RATE

 $\frac{\textit{(Employee personal income tax and employee social security contributions)} - \textit{Family Benefits}}{\textit{Gross wages}}$

In New Zealand, the average single worker faced a net average tax rate of 21.1% in 2023, compared with the OECD average of 24.9%. In other words, in New Zealand the take-home pay of an average single worker, after tax and benefits, was 78.9% of their gross wage, compared with the OECD average of 75.1%.

Taking into account child related benefits and tax provisions, the employee net average tax rate for an average married worker with two children in New Zealand was 10.9% in 2023, which is the 28th lowest in the OECD, and compares with 14.2% for the OECD average. This means that an average married worker with two children in New Zealand had a take-home pay, after tax and family benefits, of 89.1% of their gross wage, compared to 85.8% for the OECD average.

Employee net average tax rate



Centre for Tax Policy and Administration
Acting Head, Tax Policy and Statistics Divisi
Kurt.VanDender@oecd.org

Alexander Pick

Centre for Tax Policy and Administration
Acting Head, Tax Data & Statistical Analysis Unit
Alexander.Pick@oecd.org

Edoardo Magalini

Centre for Tax Policy and Administration Statistician/Junior Analyst Edoardo.Magalini@oecd.org